

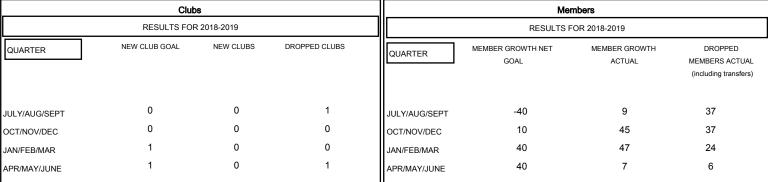
MONTHLY MEMBERSHIP PROGRESS REPORT

District A 16

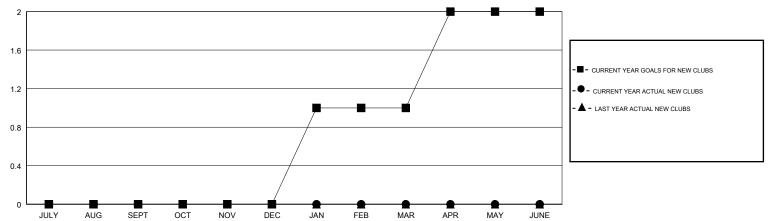
Results as of: 04/30/2019

GMT CA

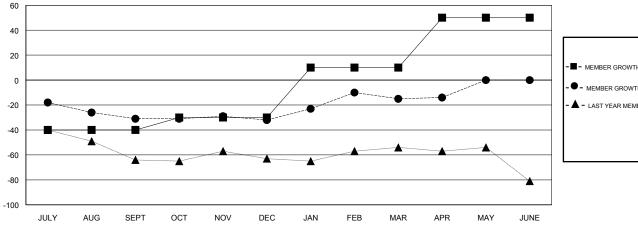
CHRIS LEWIS LOCATION ONTARIO



GOALS AND ACTUAL NEW CLUBS CUMULATIVE



GOALS AND ACTUAL MEMBERS CUMULATIVE



| -■- MEMBER GROWTH NET GOAL | |
|-----------------------------------|--|
| - ● - MEMBER GROWTH ACTUAL | |
| - ▲ - LAST YEAR MEMBERSHIP ACTUAL | |
| | |
| | |
| | |

871 (69.13%)

389 (30.87%)

| DROPPED CLUBS: 2 | |
|------------------|-----|
| DROPPED MEMBERS | |
| DECEASED | 16 |
| CLUB CANCELLED | 0 |
| OTHER | 87 |
| TOTAL | 103 |

| 35 CLUBS OF 55 ADDED 1 OR MORE | |
|--------------------------------|--|
| NEW MEMBERS | |
| | |
| | |
| | |

| | Women Percentage Fiscal Year Goal: 33% |
|---|--|
| CLICK HERE FOR CUMULATIVE MEMBERSHIP DATA | TOTAL FAMILY UNIT MEMBERS |
| MEMBERSHIF DATA | FAMILY MEMBERS PAYING HALF |
| | DUES |

MALE

FEMALE

GENDER DISTRIBUTION

281

146